### CHANDELIER 3769- \_\_\_\_ TRIM DIAGRAM



T HIS DESIGN IS THE PROPRIETARY TRADE DRESS/TRADEMARK OF SCHONBEK WORLDWIDE LIGHTING INC.



<b>1</b> F		son who	
	fo	llowing	inforı
CODE	#		Four
PACKER	#		See
ORDER	#		See

# **SCHONBEK**<sup>®</sup>

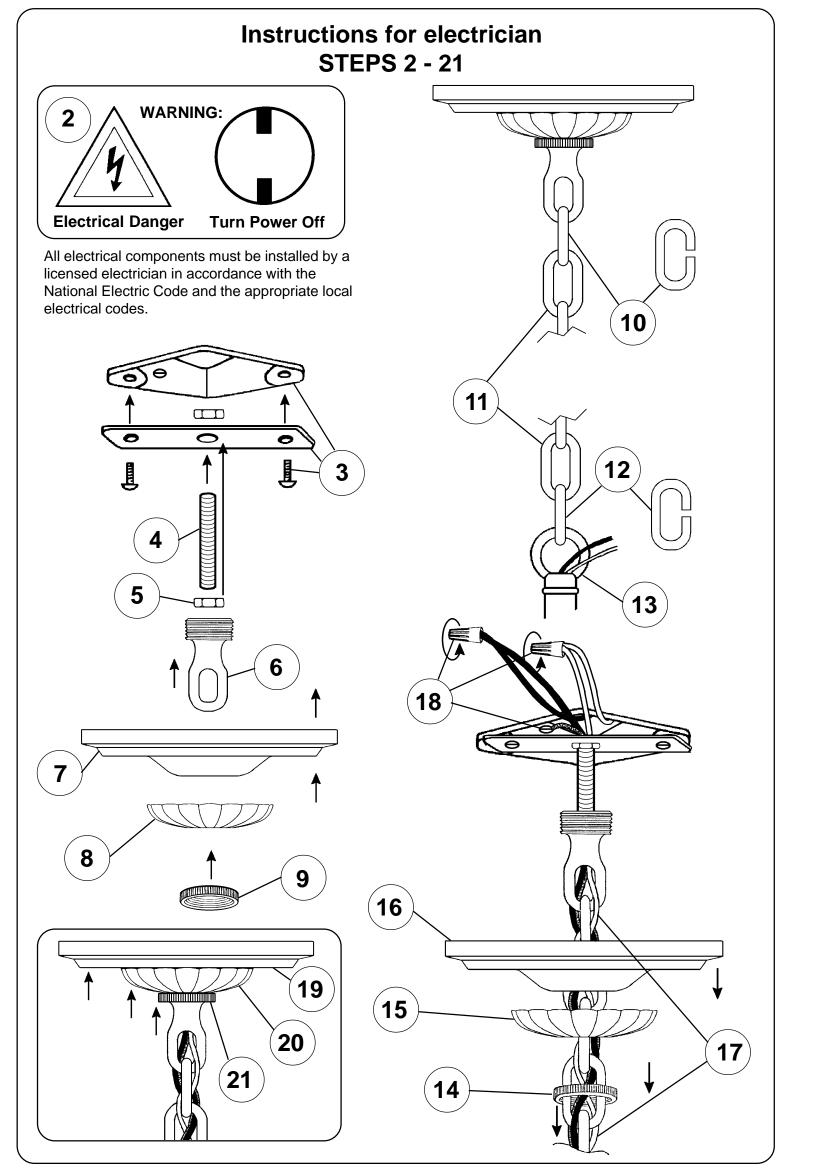


Diameter: 14-1/2" Body Length: 19" Hanging Weight: 10 lbs.

## **SCHONBEK**®

### Follow steps in exact order Save this trim diagram for future reference

MPORTANT ns carton should record the mation for future service. r-digit number on outside of carton. crystal package label. crystal package label.



Use a soft, lint - free cloth to clean the metal frame.

### **UNDER NO CIRCUMSTANCES** SHOULD METAL POLISHES, CLEANERS, **ABRASIVES OR AEROSOL SPRAYS BE USED.**

While the latest finishing techniques have been used on the metal frame, such finish cannot be unconditionally guaranteed. The main cause of deterioration, apart from certain atmospheric conditions, is improper cleaning.

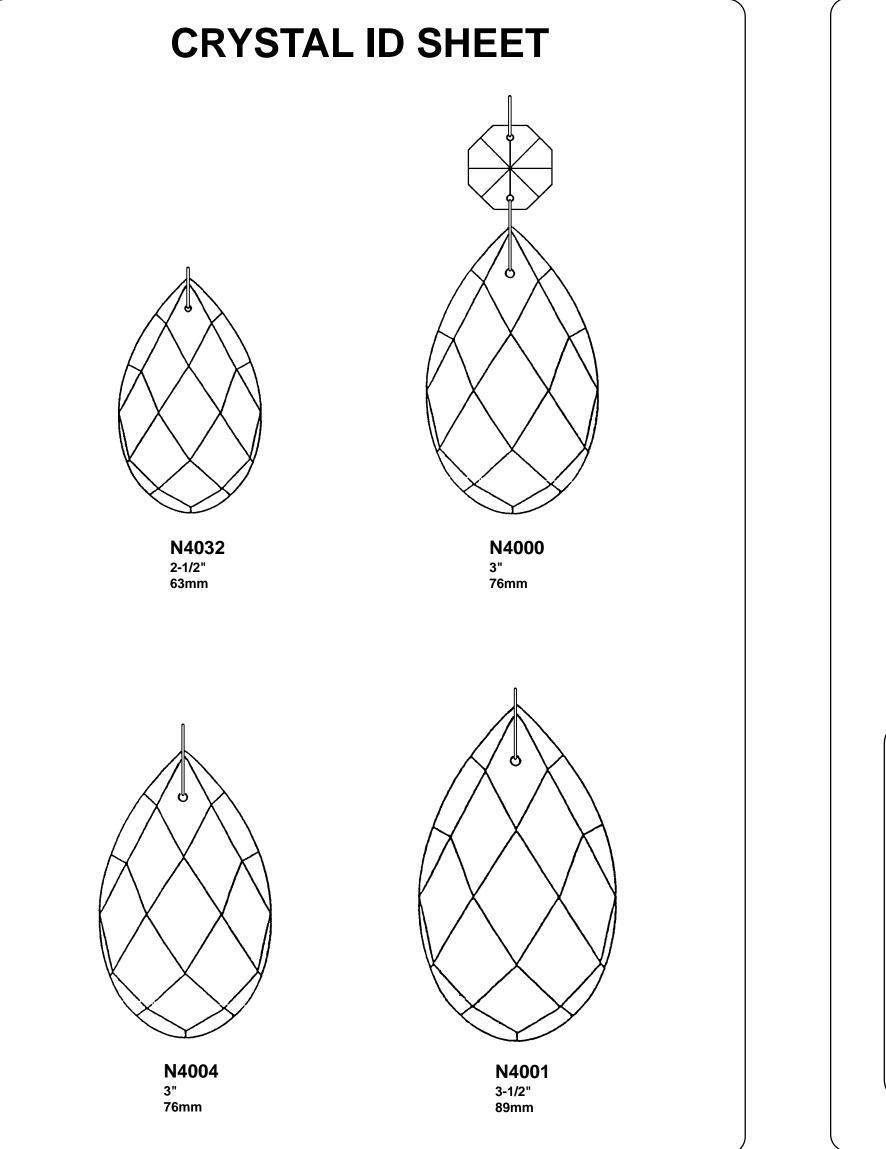
To clean the crystals, polish with a damp chamois.

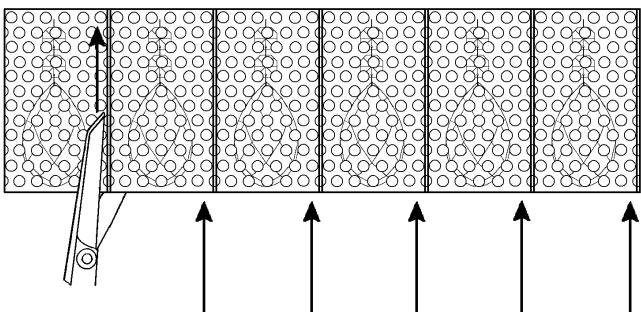
You are cleaning delicate jewelry... Take the greatest care.

Do not clean crystals in a dishwasher. The finish of the metal clips and hangers will be ruined and the crystals may be damaged.

### **MAINTENANCE:**

### **IMPORTANT:**

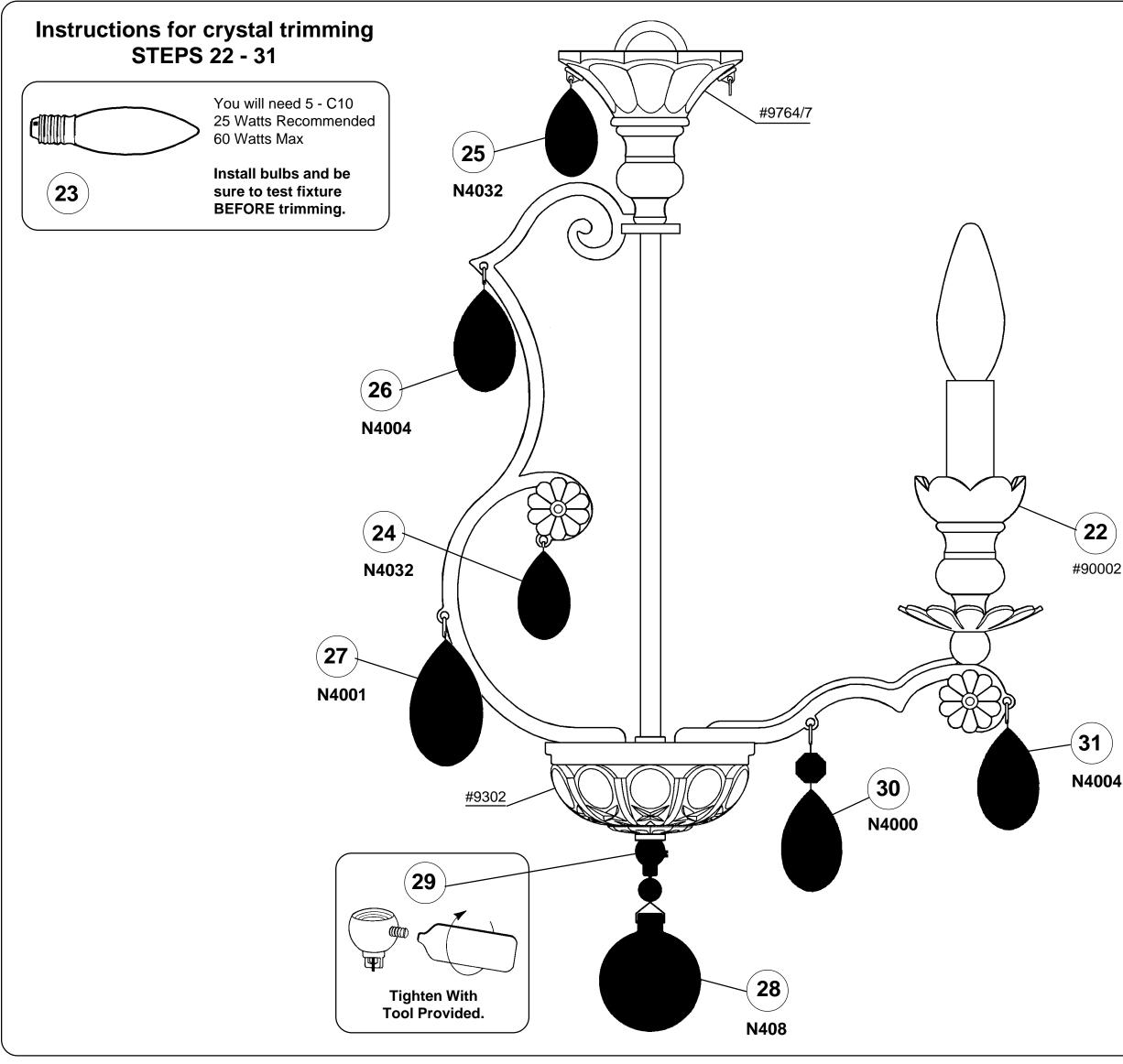




3769-\_\_\_

### For easy removal of crystal from bubble pack, please cut along pouches on the inside of the seam. Gently remove crystal from the side of the pouch.

## **NOTE: Work on one crystal** set at a time. Follow the black line from top to bottom according to the numbered steps on the trim diagram.





### SPARE PARTS KIT PROVIDED.





