## SCHONBEK®

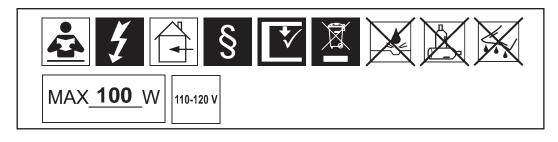
## **BAGATELLE 1239-** \_\_\_\_



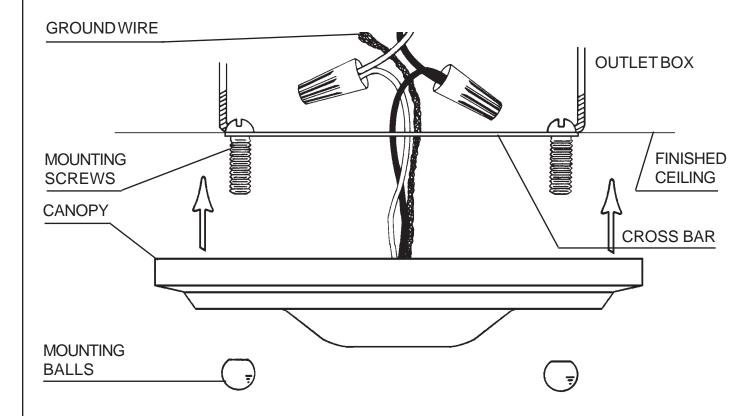
THIS DESIGN IS THE PROPRIETARY TRADEDRESS/TRADEMARKOF SWAROVSKILIGHTING, LTD.

1 Light
Diameter: 8"
Body Length: 9-1/2"
Hanging Weight: 3-1/2 lbs.





All electrical components must be installed by a licensed electrician in accordance with the National Electric Code and the appropriate local electrical codes.




1 Attach cross bar to outlet box.


**2** Again, make sure that power to the outlet box is disconneced. Feed stem wires through cross bar and attach to power wires in outlet box. Fixture MUST be properly grounded.

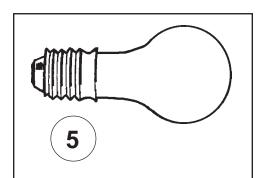
3 Attach canopy to ceiling with mounting balls, thereby retaining complete fixture against ceiling.

4 Screw bulb into socket. Test power to insure proper wiring before hanging trim from fixture.



1239-\_\_\_\_





You will need 1 - Type A 40 Watts Recommended 100 Watts Max MIN 75°C SUPPLY CONDUCTORS

