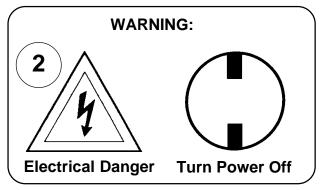
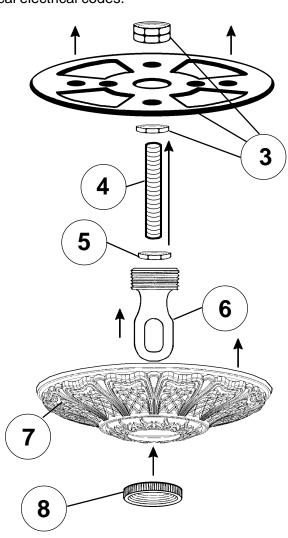
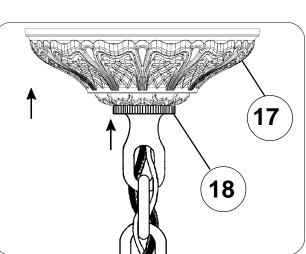
## **Instructions for electrician STEPS 2 - 18**

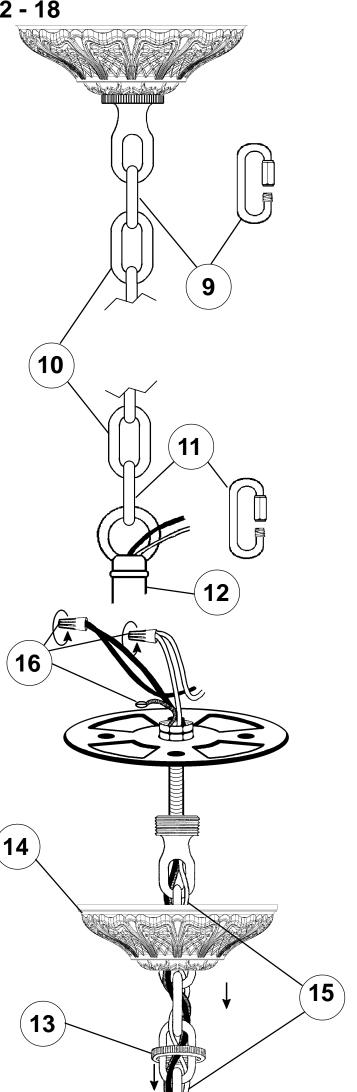
WARNING: THIS LUMINAIRE MUST BE MOUNTED OR SUPPORTED INDEPENDENTLY OF AN OUTLET BOX.



All electrical components must be installed by a licensed electrician in accordance with the National Electric Code and the appropriate local electrical codes.










**TRIM DIAGRAM** 

(Finish Option) (Trim Option)



## **SCHONBEK**®

See diagram on back page Follow steps in exact order Save this trim diagram for future reference



## **IMPORTANT**

Person who opens carton should record the following information for future service.

# \_\_\_\_\_ Four-digit number on outside of carton.

PACKER # See crystal package label.

ORDER #

\_\_\_ See crystal package label.

## Instructions for crystal trimming STEPS 19 - 43

